
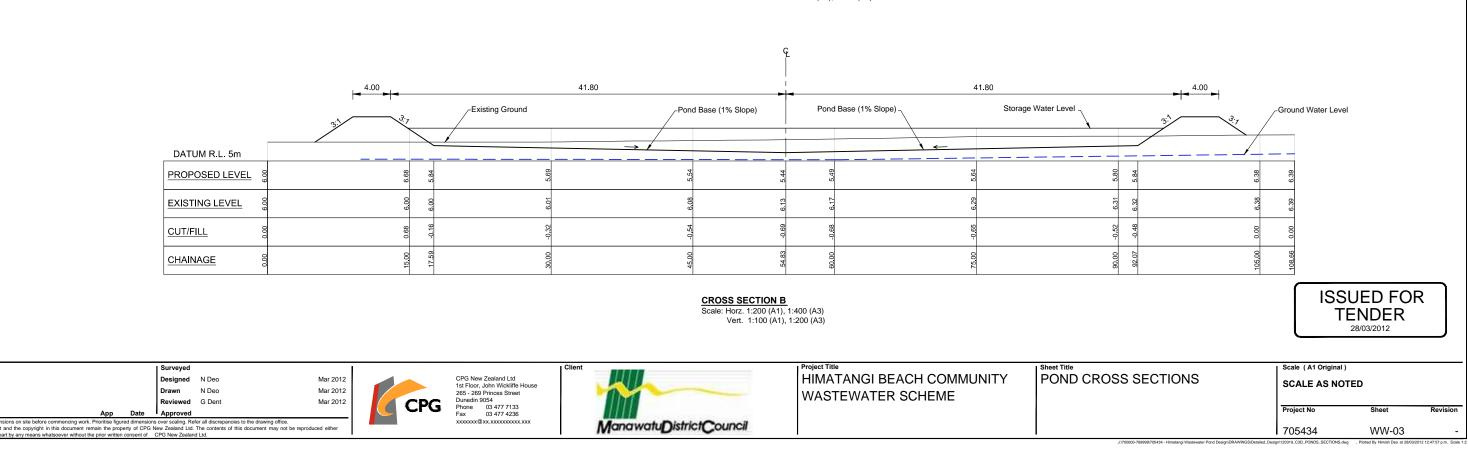


CROSS SECTION A Scale: Horz. 1:200 (A1), 1:400 (A3) Vert. 1:100 (A1), 1:200 (A3)



CROSS SECTION A Scale: Horz. 1:200 (A1), 1:400 (A3) Vert. 1:100 (A1), 1:200 (A3)





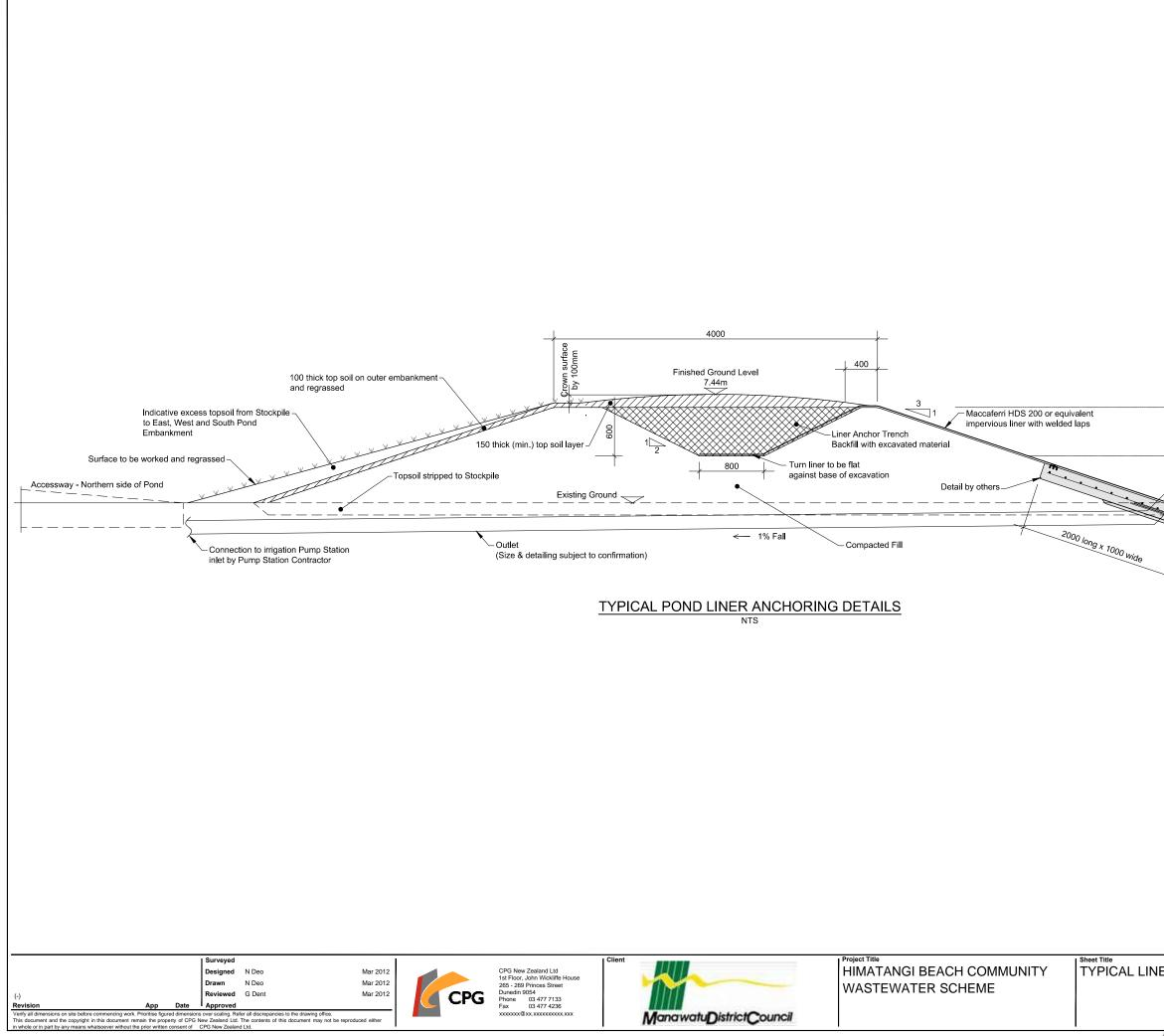
Verify all dime





Storage water Lev	'el	3:1	3:-
5.44	5.44	7.34	6.30
6.20	6.22	6.26	6.30
-0.76	-0.78	1.08	0.00
210.00	215.88	225.00	233.74





Free board Level 0.6m depth R.L. 7.34m			
Storage Water Level 1.3m depth R.L. 6.74m			
Base of <u>PONI</u> pond level	2		
5.84m		Pond fa ll s	
Sand Tubes Allow 200 dia. 3000 long tubes filled with sand place		to RL 5.44	
/~			
	ISSUED F	OR	
		२	
	20/03/2012		
ER ANCHORING DETAIL	Scale (A1 Original)		
LIX ANOHONING DETAIL	SCALE AS NOTE	Ð	
	Project No	Sheet	Revision
	705434	WW-04	-